

#### 3.0mmx1.5mm SMD CHIP LED LAMP

Part Number: APL3015MGC-F01 Mega Green

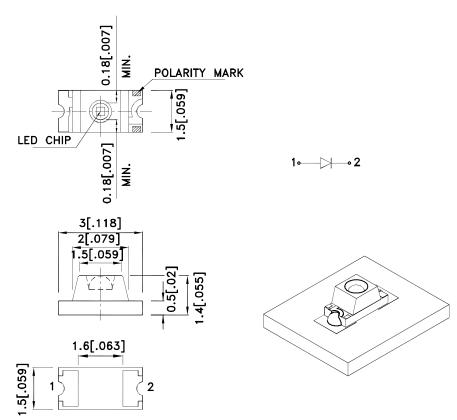
#### **Features**

- 3.0mmx1.5mm SMT LED, 1.4mm thickness.
- Low power consumption.
- Ideal for backlight and indicator.
- Various colors and lens types available.
- Package: 2000pcs / reel.
- Moisture sensitivity level : level 3.
- RoHS compliant.

#### Description

The Mega Green source color devices are made with Al-GaInP on GaAs substrate Light Emitting Diode.

### **Package Dimensions**



- 1. All dimensions are in millimeters (inches).
- 2. Tolerance is  $\pm 0.2(0.008")$  unless otherwise noted.
- The specifications, characteristics and technical data described in the datasheet are subject to change without prior notice.
   The device has a single mounting surface. The device must be mounted according to the specifications.

SPEC NO: DSAG2041 **REV NO: V.4** DATE: APR/19/2011 PAGE: 1 OF 5 APPROVED: WYNEC ERP: 1203001581 **CHECKED: Allen Liu** DRAWN: J.Yu

#### **Selection Guide**

Part No.	Dice	Lens Type	lv (mcd) [2] @ 20mA		Viewing Angle [1]
		,	Min.	Тур.	201/2
APL3015MGC-F01	Mega Green (AlGaInP)	Water Clear	100	180	70°

- 1. θ1/2 is the angle from optical centerline where the luminous intensity is 1/2 of the optical peak value. 2. Luminous intensity/ luminous Flux: +/-15%.

#### Electrical / Optical Characteristics at TA=25°C

Symbol	Parameter	Device	Тур.	Max.	Units	Test Conditions
λpeak	Peak Wavelength	Mega Green	574		nm	IF=20mA
λD [1]	Dominant Wavelength	Mega Green	570		nm	I=20mA
Δλ1/2	Spectral Line Half-width	Mega Green	26		nm	IF=20mA
С	Capacitance	Mega Green	20		pF	VF=0V;f=1MHz
VF [2]	Forward Voltage	Mega Green	2.1	2.5	V	I=20mA
lR	Reverse Current	Mega Green		10	uA	V <sub>R</sub> =5V

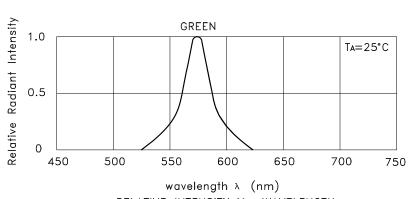
- 1.Wavelength: +/-1nm. 2. Forward Voltage: +/-0.1V.

#### Absolute Maximum Ratings at TA=25°C

Parameter	Mega Green	Units		
Power dissipation	75	mW		
DC Forward Current	30	mA		
Peak Forward Current [1]	150	mA		
Reverse Voltage	5	V		
Operating Temperature	-40°C To +85°C			
Storage Temperature	-40°C To +85°C			

1. 1/10 Duty Cycle, 0.1ms Pulse Width.

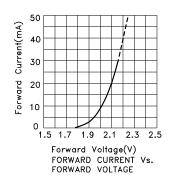
SPEC NO: DSAG2041 **REV NO: V.4** DATE: APR/19/2011 PAGE: 2 OF 5 APPROVED: WYNEC **CHECKED: Allen Liu** DRAWN: J.Yu ERP: 1203001581

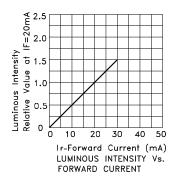


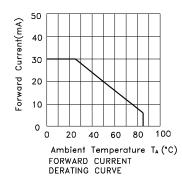
RELATIVE INTENSITY Vs. WAVELENGTH

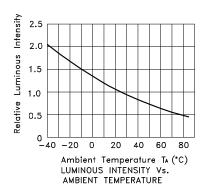
## Mega Green

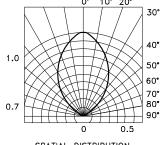
#### APL3015MGC-F01











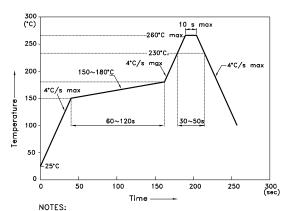
SPATIAL DISTRIBUTION

SPEC NO: DSAG2041 **REV NO: V.4** DATE: APR/19/2011 PAGE: 3 OF 5 APPROVED: WYNEC **CHECKED: Allen Liu** DRAWN: J.Yu ERP: 1203001581

#### APL3015MGC-F01

Reflow soldering is recommended and the soldering profile is shown below. Other soldering methods are not recommended as they might cause damage to the product.

Reflow Soldering Profile For Lead-free SMT Process.



- NOTES:

  1.We recommend the reflow temperature 245°C(+/-5°C). The maximum soldering temperature should be limited to 260°C.

  2.Don't cause stress to the epoxy resin while it is exposed to high temperature.

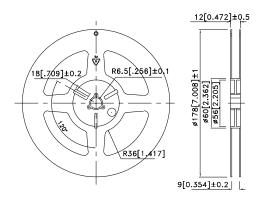
  3.Number of reflow process shall be 2 times or less.

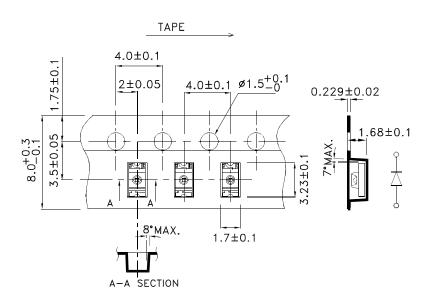
#### **Recommended Soldering Pattern** (Units: mm; Tolerance: ± 0.1)

# 4.4 1.6

## **Tape Dimensions** (Units: mm)

#### **Reel Dimension**

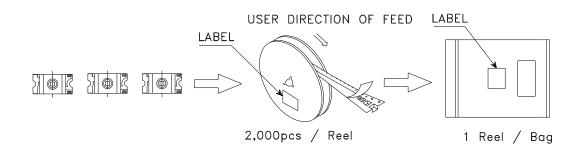


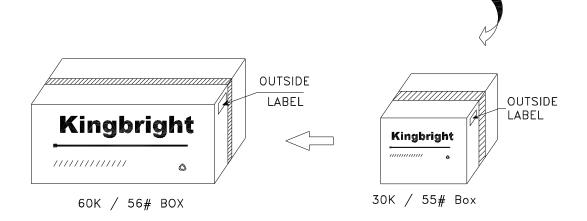


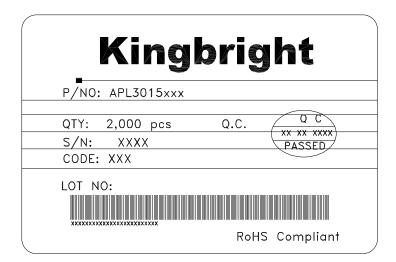
SPEC NO: DSAG2041 **REV NO: V.4 DATE: APR/19/2011** PAGE: 4 OF 5 APPROVED: WYNEC **CHECKED: Allen Liu** DRAWN: J.Yu ERP: 1203001581

## PACKING & LABEL SPECIFICATIONS

#### APL3015MGC-F01







SPEC NO: DSAG2041 APPROVED: WYNEC REV NO: V.4 CHECKED: Allen Liu DATE: APR/19/2011 DRAWN: J.Yu PAGE: 5 OF 5 ERP: 1203001581